Ccm2 Cas9-KO Strategy

Designer: Xiaojing Li

Design Date: 2019-9-16

Reviewer: JiaYu

Project Overview



Project Name

Ccm2

Project type

Cas9-KO

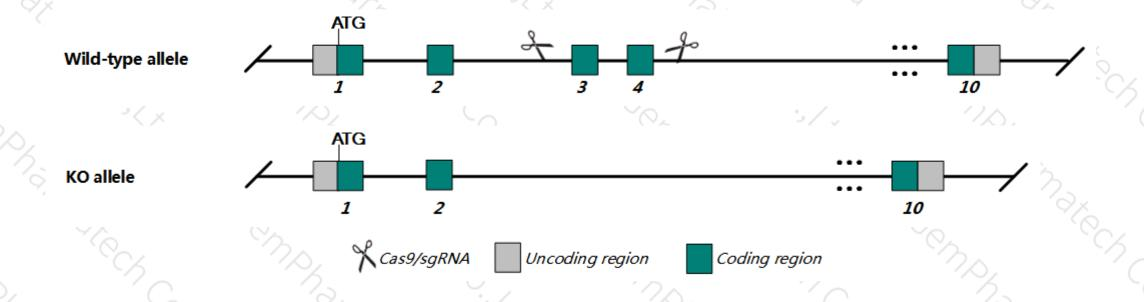
Strain background

C57BL/6JGpt

Knockout strategy



This model will use CRISPR/Cas9 technology to edit the *Ccm2* gene. The schematic diagram is as follows:



Technical routes



- ➤ The *Ccm2* gene has 8 transcripts. According to the structure of *Ccm2* gene, exon3-4 of *Ccm2*-201 transcript (ENSMUST00000000388.14) is recommended as the Knockout region. The region contains 268bp coding sequence. Knock out the region will result in disruption of protein function.
- ➤ In this project we use CRISPR/Cas9 technology to modify *Ccm2* gene. The brief process is as follows: sgRNA was transcribed in vitro.Cas9, sgRNA were microinjected into the fertilized eggs of C57BL/6JGpt mice.Fertilized eggs were transplanted to obtain positive F0 mice which were confirmed by PCR and sequencing. A stable F1 generation mouse model was obtained by mating positive F0 generation mice with C57BL/6JGpt mice.

Notice



- According to the existing MGI data, Homozygous null mice die during embryonic development with vasculature defects in the heart and placenta.
- ➤ The *Ccm2* gene is located on the Chr11. If the Knockout mice are crossed with other mice strains to obtain double gene positive homozygous mouse offspring, please avoid the two genes on the same chromosome.
- ➤ This Strategy is designed based on genetic information in existing databases. Due to the complexity of biological processes, all risk of the gene knockout on gene transcription, RNA splicing and protein translation cannot be predicted at the existing technology level.

Gene information (NCBI)



Ccm2 cerebral cavernous malformation 2 [Mus musculus (house mouse)]

Gene ID: 216527, updated on 31-Jan-2019

Summary

Official Symbol Ccm2 provided by MGI

Official Full Name cerebral cavernous malformation 2 provided by MGI

Primary source MGI:MGI:2384924

See related Ensembl: ENSMUSG00000000378

Gene type protein coding
RefSeq status VALIDATED
Organism Mus musculus

Lineage Eukaryota; Metazoa; Chordata; Craniata; Vertebrata; Euteleostomi; Mammalia; Eutheria; Euarchontoglires; Glires; Rodentia;

Myomorpha; Muroidea; Muridae; Murinae; Mus; Mus

Also known as BC029157

Expression Ubiquitous expression in thymus adult (RPKM 84.9), spleen adult (RPKM 58.8) and 28 other tissues See more

Orthologs human all

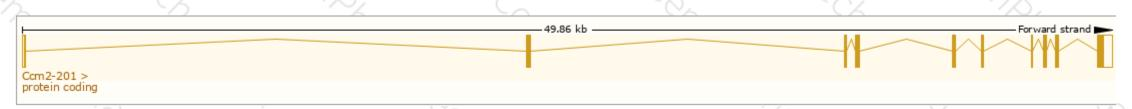
Transcript information (Ensembl)



The gene has 8 transcripts, and all transcripts are shown below:

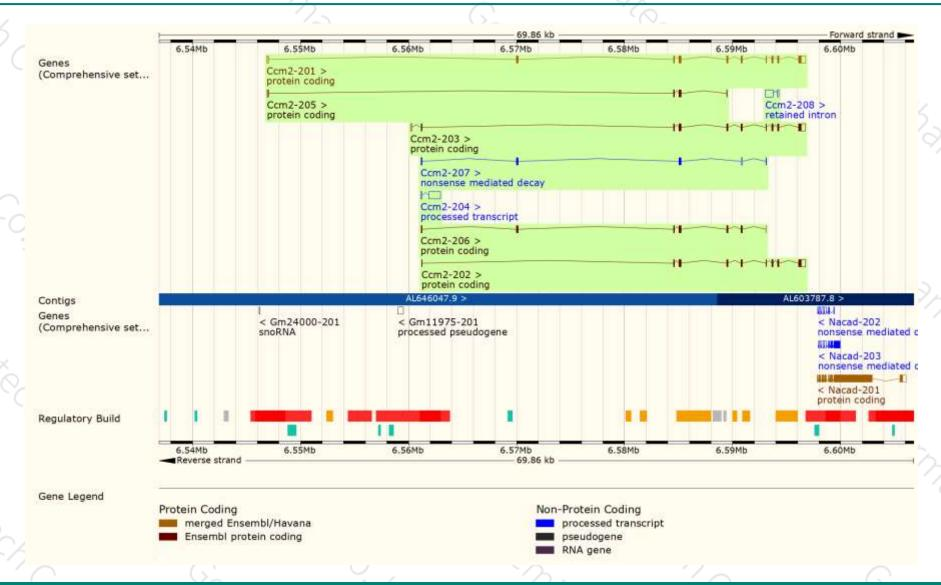
Flags :1 GENCODE basic APPRIS P3
:1 GENCODE basic APPRIS P3
GENCODE basic APPRIS ALT2
GENCODE basic APPRIS ALT2
TSL:1
CDS 3' incomplete TSL:3
CDS 3' incomplete TSL:5
TSL:5
TSL:2

The strategy is based on the design of Ccm2-201 transcript, The transcription is shown below



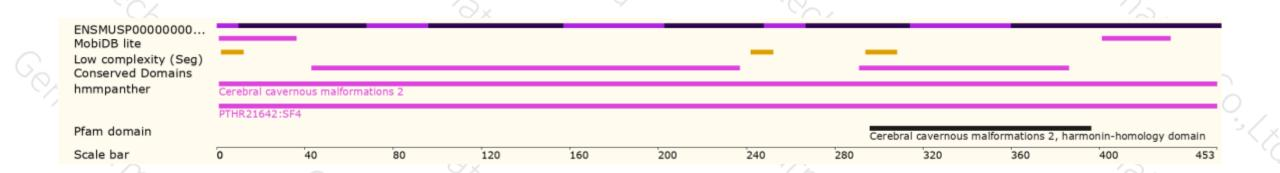
Genomic location distribution






Protein domain





Mouse phenotype description(MGI)





Phenotypes affected by the gene are marked in blue.Data quoted from MGI database(http://www.informatics.jax.org/).

Homozygous null mice die during embryonic development with vasculature defects in the heart and placenta.

If you have any questions, you are welcome to inquire. Tel: 025-5864 1534





