

# T015738 Zfp219 Cas9-KO Strategy

Designer: Keping Yao

Reviewer: Jia Yu

**Design Date: 2022-8-11** 

# **Project Overview**

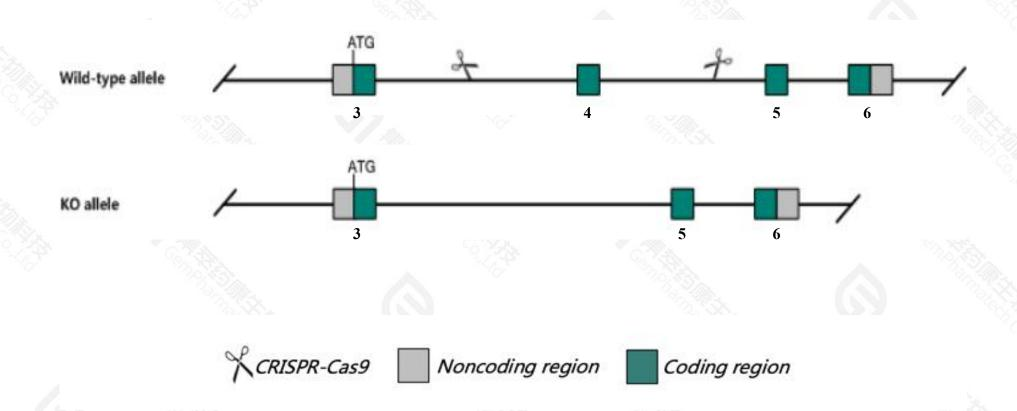


Project Name	<i>Zfp219</i>
Project type	Cas9-KO
Strain background	C57BL/6JGpt

# **Knockout strategy**



This model will use CRISPR-Cas9 technology to edit the *Zfp219* gene. The schematic diagram is as follows:



### **Technical routes**



- The Zfp219 gene has 13 transcripts. According to the structure of Zfp219 gene, exon4 of Zfp219-202(ENSMUST00000166169.4) transcript is recommended as the knockout region. The region contains 1435bp coding sequence. Knock out the region will result in disruption of protein function.
- ➤ In this project we use CRISPR-Cas9 technology to modify *Zfp219* gene. The brief process is as follows: CRISPR-Cas9 system were microinjected into the fertilized eggs of C57BL/6JGpt mice. Fertilized eggs were transplanted to obtain positive F0 mice which were confirmed by PCR and sequencing. A stable F1 generation mouse model was obtained by mating positive F0 generation mice with C57BL/6JGpt mice.

### **Notice**



- > The Zfp219 gene is located on the Chr14. If the knockout mice are crossed with other mice strains to obtain double gene positive homozygous mouse offspring, please avoid the two genes on the same chromosome.
- > This strategy is designed based on genetic information in existing databases. Due to the complexity of biological processes, all risk of the gene knockout on gene transcription, RNA splicing and protein translation cannot be predicted at the existing technology level.

## Gene information (NCBI)



#### Zfp219 zinc finger protein 219 [Mus musculus (house mouse)]

Gene ID: 69890, updated on 23-Jun-2022

#### Summary



Official Symbol Zfp219 provided by MGI

Official Full Name zinc finger protein 219 provided by MGI

Primary source MGI:MGI:1917140

See related Ensembl:ENSMUSG00000049295

Gene type protein coding
RefSeq status VALIDATED
Organism Mus musculus

Lineage Eukaryota; Metazoa; Chordata; Craniata; Vertebrata; Euteleostomi; Mammalia; Eutheria; Euarchontoglires; Glires; Rodentia;

Myomorpha; Muroidea; Muridae; Murinae; Mus; Mus

Also known as 2010302A17Rik, Znf219

Expression Ubiquitous expression in thymus adult (RPKM 27.5), CNS E11.5 (RPKM 23.7) and 28 other tissuesSee more

Orthologs <u>human all</u>


# Transcript information (Ensembl)



The gene has 13 transcripts, all transcripts are shown below:

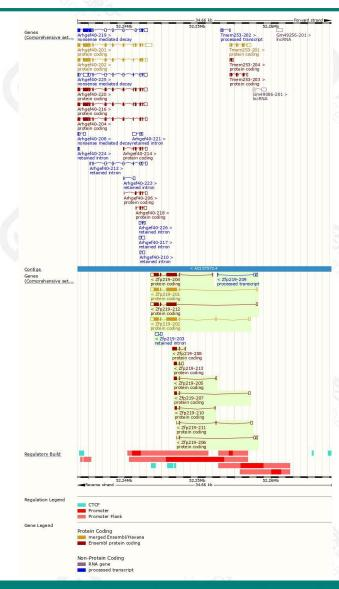
Name	Transcript ID	bp	Protein	Biotype	CCDS	UniProt	Flags
Zfp219-202	ENSMUST00000166169.4	3017	726aa	Protein coding	CCDS36916		TSL:1 , GENCODE basic , APPRIS P2
Zfp219-201	ENSMUST00000067549.15	2933	<u>726aa</u>	Protein coding	CCDS36916		TSL:1 , GENCODE basic , APPRIS P2
Zfp219-204	ENSMUST00000226522.2	2804	726aa	Protein coding	CCDS36916		GENCODE basic , APPRIS P2 ,
Zfp219-212	ENSMUST00000228580.2	2812	681aa	Protein coding	-		GENCODE basic , APPRIS ALT2 ,
Zfp219-208	ENSMUST00000226964.2	787	201aa	Protein coding	2		CDS 3' incomplete ,
Zfp219-213	ENSMUST00000228747.2	719	<u>141aa</u>	Protein coding	-		CDS 3' incomplete ,
Zfp219-205	ENSMUST00000226527.2	657	<u>131aa</u>	Protein coding	-		CDS 3' incomplete ,
Zfp219-207	ENSMUST00000226605.2	630	109aa	Protein coding	<u> </u>		CDS 3' incomplete ,
Zfp219-206	ENSMUST00000226554.2	495	<u>10aa</u>	Protein coding	78		CDS 3' incomplete ,
Zfp219-211	ENSMUST00000228162.2	480	<u>14aa</u>	Protein coding	-		CDS 3' incomplete ,
Zfp219-210	ENSMUST00000228051.2	431	<u>95aa</u>	Protein coding	<u> </u>		CDS 3' incomplete ,
Zfp219-209	ENSMUST00000227420.2	465	No protein	Processed transcript	-		
Zfp219-203	ENSMUST00000226474.2	747	No protein	Retained intron			

The strategy is based on the design of *Zfp219-202* transcript, the transcription is shown below:




### Genomic location distribution





### Protein domain







If you have any questions, you are welcome to inquire.

Tel: 400-9660890





