

Art4 Cas9-KO Strategy

Designer: Huimin Su

Reviewer: Ruiuri Zhang

Design Date: 2020-5-12

Project Overview



Project Name

Art4

Project type

Cas9-KO

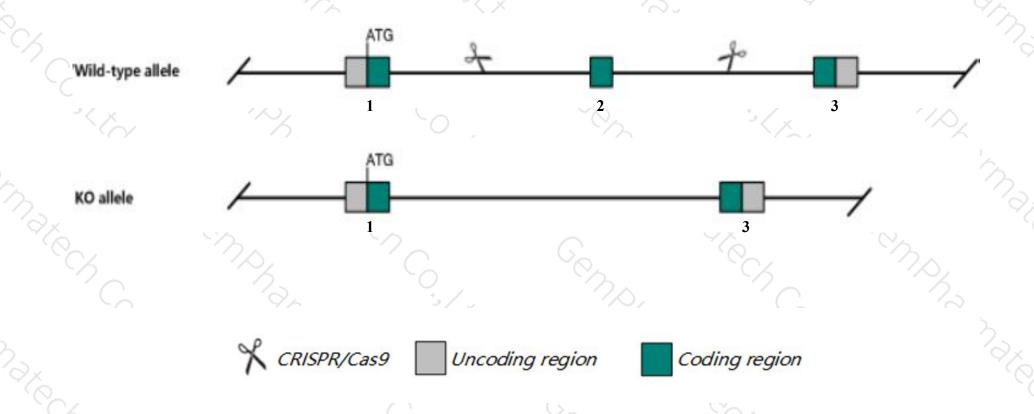
Strain background

C57BL/6JGpt

Knockout strategy



This model will use CRISPR/Cas9 technology to edit the Art4 gene. The schematic diagram is as follows:



Technical routes



- ➤ The Art4 gene has 1 transcript. According to the structure of Art4 gene, exon2 of Art4-201

 (ENSMUST00000032341.2) transcript is recommended as the knockout region. The region contains 709bp coding sequence.

 Knock out the region will result in disruption of protein function.
- ➤ In this project we use CRISPR/Cas9 technology to modify *Art4* gene. The brief process is as follows: CRISPR/Cas9 system we

Notice



- > The Art4 gene is located on the Chr6. If the knockout mice are crossed with other mice strains to obtain double gene positive homozygous mouse offspring, please avoid the two genes on the same chromosome.
- > This strategy is designed based on genetic information in existing databases. Due to the complexity of biological processes, all risk of the gene knockout on gene transcription, RNA splicing and protein translation cannot be predicted at the existing technology level.

Gene information (NCBI)



Art4 ADP-ribosyltransferase 4 [Mus musculus (house mouse)]

Gene ID: 109978, updated on 13-Mar-2020

Summary

↑ ?

Official Symbol Art4 provided by MGI

Official Full Name ADP-ribosyltransferase 4 provided by MGI

Primary source MGI:MGI:1202710

See related Ensembl: ENSMUSG00000030217

Gene type protein coding
RefSeq status VALIDATED
Organism Mus musculus

Lineage Eukaryota; Metazoa; Chordata; Craniata; Vertebrata; Euteleostomi; Mammalia; Eutheria; Euarchontoglires; Glires; Rodentia; Myomorpha; Muroidea; Muridae;

Murinae; Mus; Mus

Also known as DO; DOK1; ARTC4; 4432404K01Rik

Expression Biased expression in liver E14.5 (RPKM 15.6), liver E14 (RPKM 12.1) and 12 other tissues See more

Orthologs human all

Transcript information (Ensembl)



The gene has 1 transcript, and the transcript is shown below:

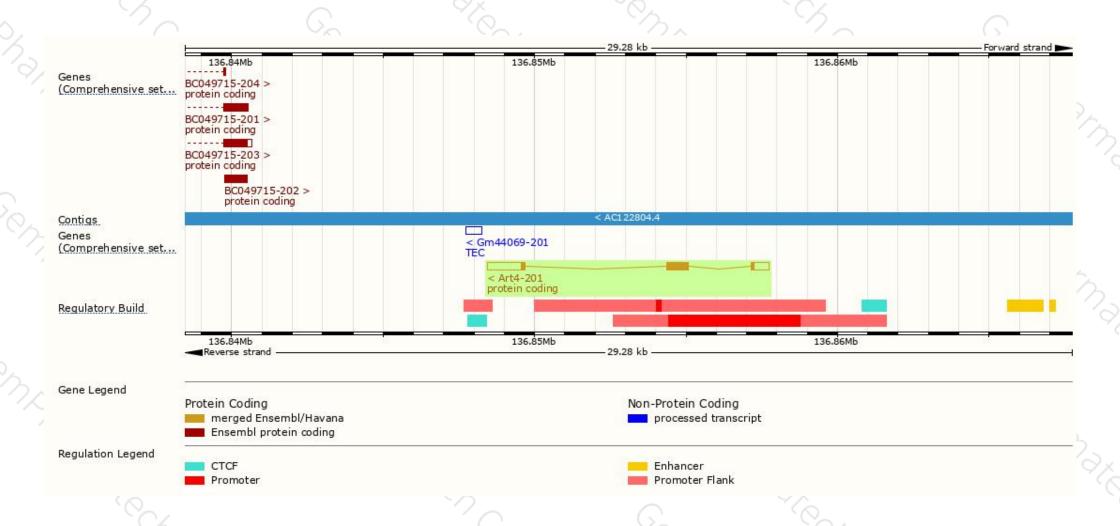
Name 🍦	Transcript ID	bp 🛊	Protein	Biotype	CCDS	UniProt	Flags		
Art4-201	ENSMUST00000032341.2	2517	<u>300aa</u>	Protein coding	CCDS20658₽	Q9CRA0₽	TSL:1	GENCODE basic	APPRIS P1

The strategy is based on the design of Art4-201 transcript, the transcription is shown below



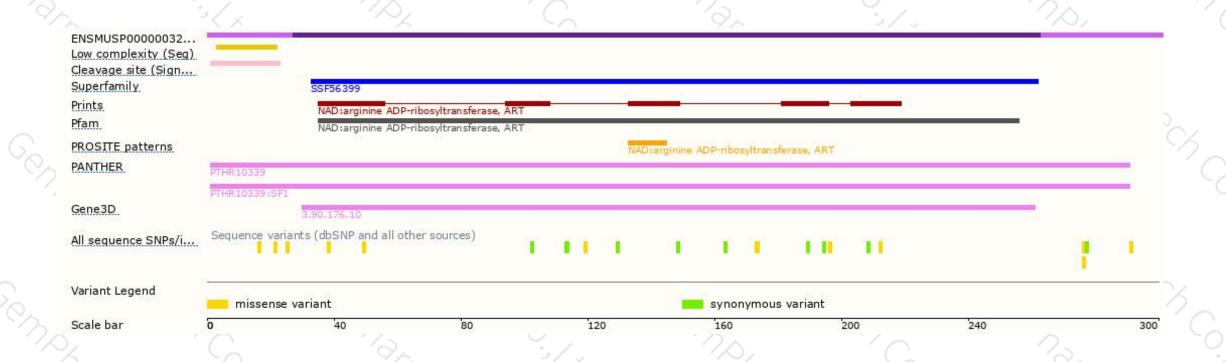
Genomic location distribution





Protein domain







If you have any questions, you are welcome to inquire. Tel: 400-9660890





