

Ccl28 Cas9-KO Strategy

Designer:Xiaojing Li

Design Date: 2019-9-12

Reviewer:JiaYu

Project Overview



Project Name

Ccl28

Project type

Cas9-KO

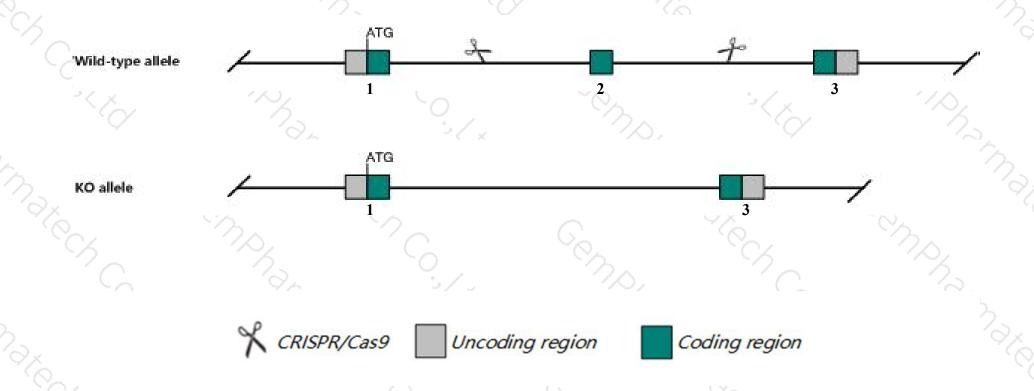
Strain background

C57BL/6JGpt

Knockout strategy



This model will use CRISPR/Cas9 technology to edit the Ccl28 gene. The schematic diagram is as follows:



Technical routes



- ➤ The *Ccl28* gene has 2 transcripts. According to the structure of *Ccl28* gene, exon2 of *Ccl28-201*(ENSMUST00000099241.3) transcript is recommended as the knockout region. The region contains 127bp coding sequence.

 Knock out the region will result in disruption of protein function.
- ➤ In this project we use CRISPR/Cas9 technology to modify Ccl28 gene. The brief process is as follows: CRISPR/Cas9 system

Notice



- ➤ The *Ccl28* gene is located on the Chr13. If the knockout mice are crossed with other mice strains to obtain double gene positive homozygous mouse offspring, please avoid the two genes on the same chromosome.
- > This Strategy is designed based on genetic information in existing databases. Due to the complexity of biological processes, all risk of the gene knockout on gene transcription, RNA splicing and protein translation cannot be predicted at the existing technology level.

Gene information (NCBI)



Ccl28 chemokine (C-C motif) ligand 28 [Mus musculus (house mouse)]

Gene ID: 56838, updated on 31-Jan-2019

Summary

↑ ?

Official Symbol Ccl28 provided by MGI

Official Full Name chemokine (C-C motif) ligand 28 provided by MGI

Primary source MGI:MGI:1861731

See related Ensembl: ENSMUSG00000074715

Gene type protein coding
RefSeq status VALIDATED
Organism Mus musculus

Lineage Eukaryota; Metazoa; Chordata; Craniata; Vertebrata; Euteleostomi; Mammalia; Eutheria; Euarchontoglires; Glires; Rodentia; Myomorpha;

Muroidea; Muridae; Murinae; Mus; Mus

Also known as CCK1, MEC, Scya28

Expression Biased expression in large intestine adult (RPKM 4.1), colon adult (RPKM 3.6) and 9 other tissuesSee more

Orthologs <u>human</u> all

Transcript information (Ensembl)



The gene has 2 transcripts, all transcripts are shown below:

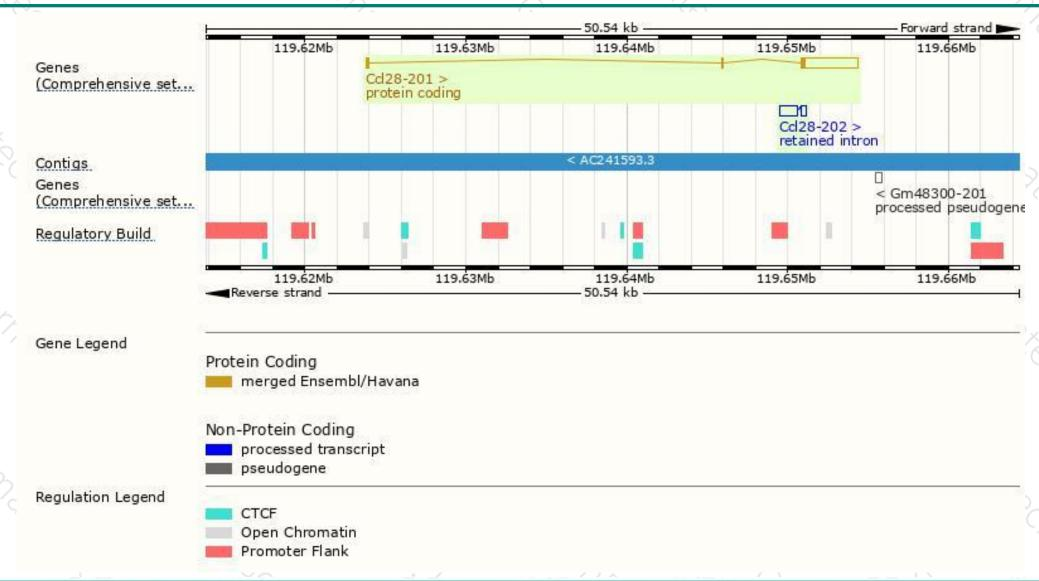
Name	Transcript ID	bp	Protein	Biotype	CCDS	UniProt	Flags
Ccl28-201	ENSMUST00000099241.3	3740	<u>130aa</u>	Protein coding	CCDS56900	Q9JIL2	TSL:1 GENCODE basic APPRIS P1
Ccl28-202	ENSMUST00000225880.1	1396	No protein	Retained intron	-	353	

The strategy is based on the design of Ccl28-201 transcript, The transcription is shown below



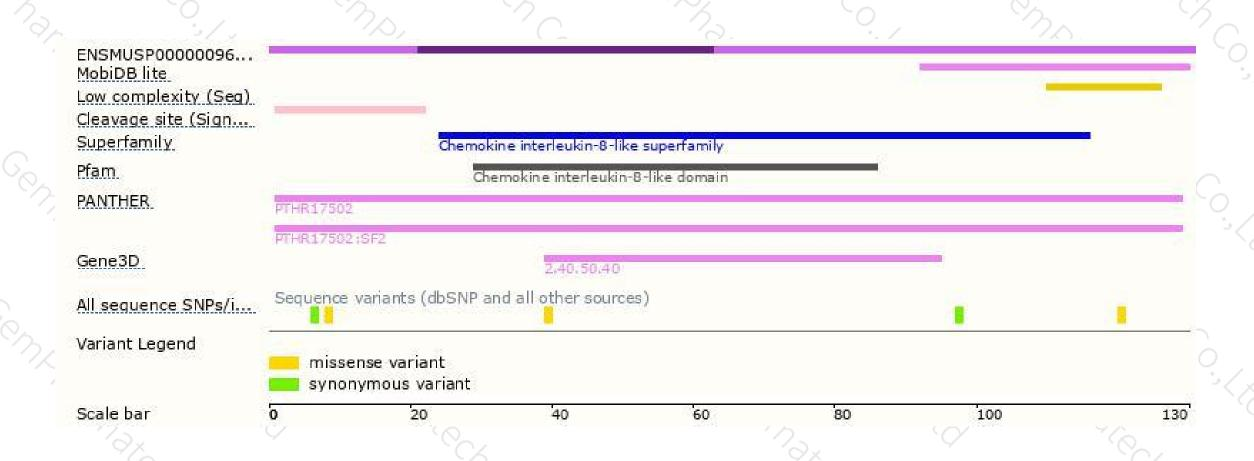
Genomic location distribution





Protein domain







If you have any questions, you are welcome to inquire. Tel: 400-9660890





