

Rxfp4 Cas9-CKO Strategy

Designer: Yanhua Shen

Design Date: 2019-08-07

Project Overview



Project Name

Rxfp4

Project type

Cas9-CKO

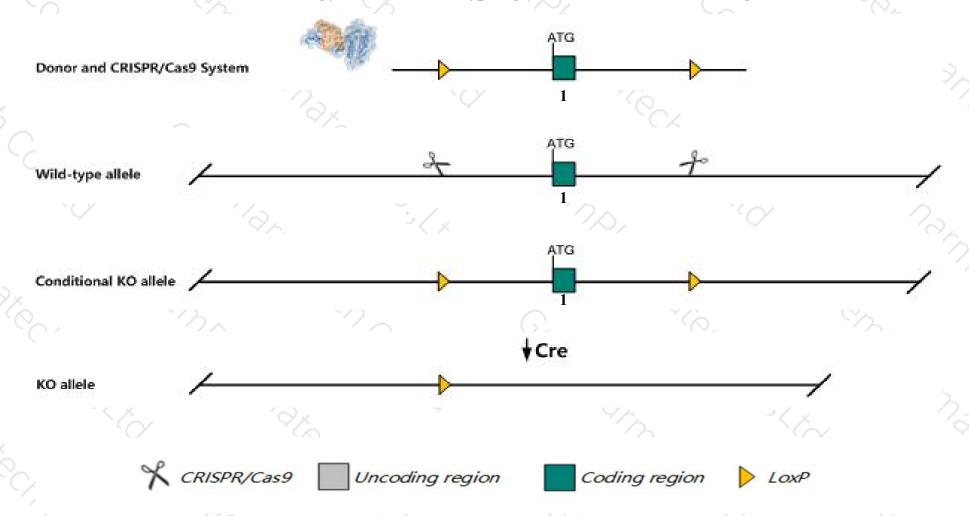
Strain background

C57BL/6JGpt

Conditional Knockout strategy



This model will use CRISPR/Cas9 technology to edit the Rxfp4 gene. The schematic diagram is as follows:



Technical routes



- The *Rxfp4* gene has 1 transcript. According to the structure of *Rxfp4* gene, exon1 of *Rxfp4-201* (ENSMUST00000063119.4) transcript is recommended as the knockout region. The region contains all of the coding sequence. Knock out the region will result in disruption of protein function.
- ➤ In this project we use CRISPR/Cas9 technology to modify *Rxfp4* gene. The brief process is as follows:CRISPR/Cas9 system and Donor were microinjected into the fertilized eggs of C57BL/6JGpt mice. Fertilized eggs were transplanted to obtain positive F0 mice which were confirmed by PCR and sequencing. A stable F1 generation mouse model was obtained by mating positive F0 generation mice with C57BL/6JGpt mice.
- The flox mice will be knocked out after mating with mice expressing Cre recombinase, resulting in the loss of function of the target gene in specific tissues and cell types.

Notice



- > According to the existing MGI data, Mice homozygous for a knock-out allele exhibit reduced refeeding responses after fasting, altered food preference, and reduced fat content.
- > The *Rxfp4* gene is located on the Chr3. If the knockout mice are crossed with other mice strains to obtain double gene positive homozygous mouse offspring, please avoid the two genes on the same chromosome.
- This Strategy is designed based on genetic information in existing databases. Due to the complexity of biological processes, all risk of loxp insertion on gene transcription, RNA splicing and protein translation cannot be predicted at existing technological level.

Gene information (NCBI)



Rxfp4 relaxin family peptide receptor 4 [Mus musculus (house mouse)]

Gene ID: 242093, updated on 31-Jan-2019

Summary

☆ ?

Official Symbol Rxfp4 provided by MGI

Official Full Name relaxin family peptide receptor 4 provided by MGI

Primary source MGI:MGI:2182926

See related Ensembl: ENSMUSG00000049741

Gene type protein coding
RefSeq status PROVISIONAL
Organism Mus musculus

Lineage Eukaryota; Metazoa; Chordata; Craniata; Vertebrata; Euteleostomi; Mammalia; Eutheria; Euarchontoglires; Glires; Rodentia; Myomorpha;

Muroidea; Muridae; Murinae; Mus; Mus

Also known as GPCR142, Gpr100, Rln3r2, SALPR

Orthologs <u>human</u> all

Transcript information (Ensembl)



The gene has 1 transcript, and the transcript is shown below:

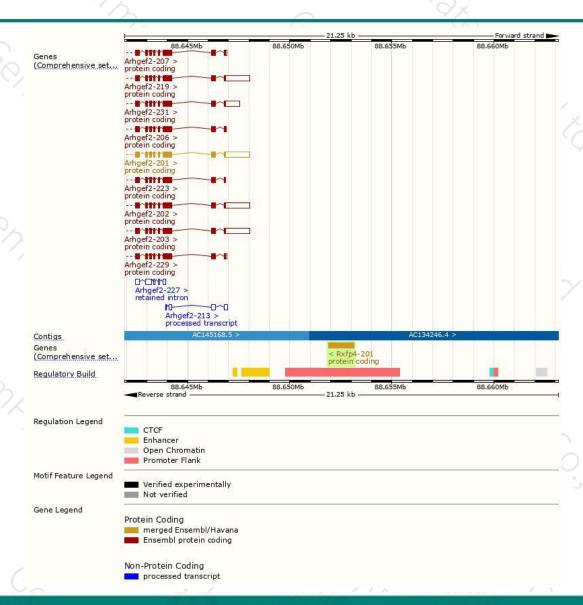
Name	Transcript ID	bp	Protein	Biotype	CCDS	UniProt	Flags	
Rxfp4-201	ENSMUST00000063119.4	1245	414aa	Protein coding	CCDS17482	Q5Y985 Q7TQP4	TSL:NA GENCODE basic APPRIS P1	

The strategy is based on the design of Rxfp4-201 transcript, The transcription is shown below

< Rxfp4-201
protein coding
Reverse strand — 1.25 kb —


Genomic location distribution






Protein domain





Mouse phenotype description(MGI)





Phenotypes affected by the gene are marked in blue.Data quoted from MGI database(http://www.informatics.jax.org/).

According to the existing MGI data, Mice homozygous for a knock-out allele exhibit reduced refeeding responses after fasting, altered food preference, and reduced fat content.



If you have any questions, you are welcome to inquire. Tel: 400-9660890





