

Pigs Cas9-CKO Strategy

Designer: Longyun Hu

Reviewer: Rui Xiong

Design Date: 2021-3-29

Project Overview

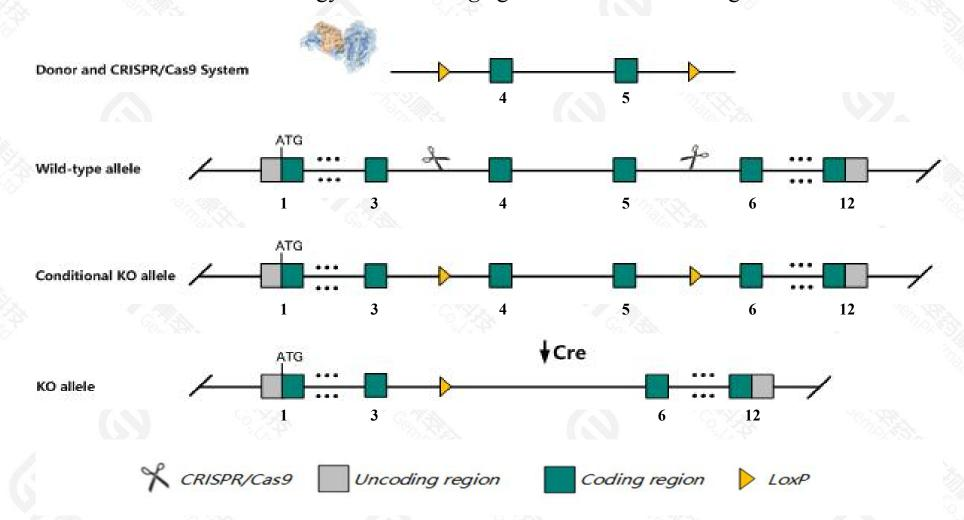


Project Name	Pigs
Project type	Cas9-CKO
Strain background	C57BL/6JGpt

Conditional Knockout strategy



This model will use CRISPR/Cas9 technology to edit the *Pigs* gene. The schematic diagram is as follows:



Technical routes



- ➤ The *Pigs* gene has 1 transcript. According to the structure of *Pigs* gene, exon4-exon5 of *Pigs*201(ENSMUST00000048073.9) transcript is recommended as the knockout region. The region contains 182bp coding sequence.

 Knock out the region will result in disruption of protein function.
- ➤ In this project we use CRISPR/Cas9 technology to modify *Pigs* gene. The brief process is as follows:CRISPR/Cas9 system and Donor were microinjected into the fertilized eggs of C57BL/6JGpt mice.Fertilized eggs were transplanted to obtain positive F0 mice which were confirmed by PCR and sequencing. A stable F1 generation mouse model was obtained by mating positive F0 generation mice with C57BL/6JGpt mice.
- > The flox mice will be knocked out after mating with mice expressing Cre recombinase, resulting in the loss of function of the target gene in specific tissues and cell types.

Notice



- > The *Pigs* gene is located on the Chr11. If the knockout mice are crossed with other mice strains to obtain double gene positive homozygous mouse offspring, please avoid the two genes on the same chromosome.
- This strategy is designed based on genetic information in existing databases. Due to the complexity of biological processes, all risk of loxp insertion on gene transcription, RNA splicing and protein translation cannot be predicted at existing technological level.

Gene information (NCBI)



Pigs phosphatidylinositol glycan anchor biosynthesis, class S [Mus musculus (house mouse)]

Gene ID: 276846, updated on 17-Dec-2020

Summary



Official Symbol Pigs provided by MGI

Official Full Name phosphatidylinositol glycan anchor biosynthesis, class S provided by MGI

Primary source MGI:MGI:2687325

See related Ensembl: ENSMUSG00000041958

Gene type protein coding
RefSeq status PROVISIONAL
Organism Mus musculus

Lineage Eukaryota; Metazoa; Chordata; Craniata; Vertebrata; Euteleostomi; Mammalia; Eutheria; Euarchontoglires; Glires; Rodentia;

Myomorpha; Muroidea; Muridae; Murinae; Mus; Mus

Also known as BC058979, Gm393, Gm689

Expression Ubiquitous expression in adrenal adult (RPKM 76.5), ovary adult (RPKM 51.5) and 28 other tissuesSee more

Orthologs <u>human all</u>

Transcript information (Ensembl)



The gene has 1 transcript, and the transcript is shown below:

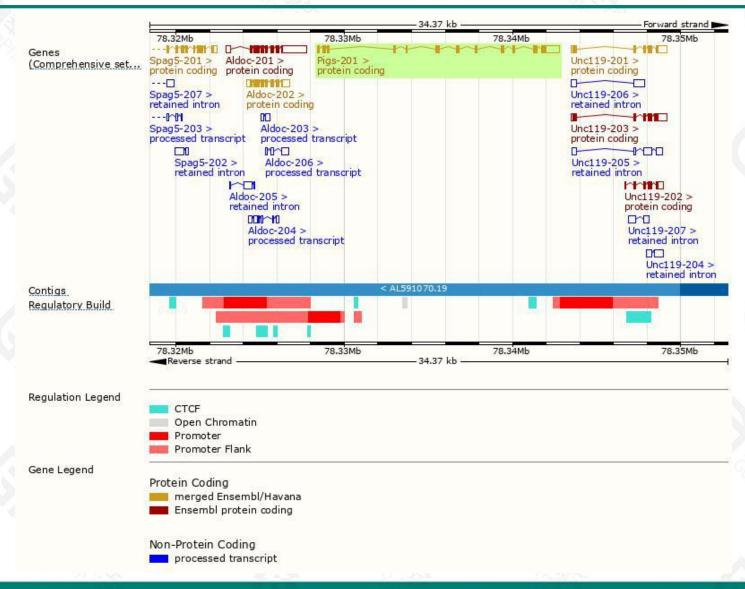
Name	Transcript ID	bp	Protein	Biotype	CCDS	UniProt	Flags
Pigs-201	ENSMUST00000048073.9	2501	<u>555aa</u>	Protein coding	CCDS25100		TSL:1, GENCODE basic, APPRIS P1,

The strategy is based on the design of *Pigs-201* transcript, the transcription is shown below:



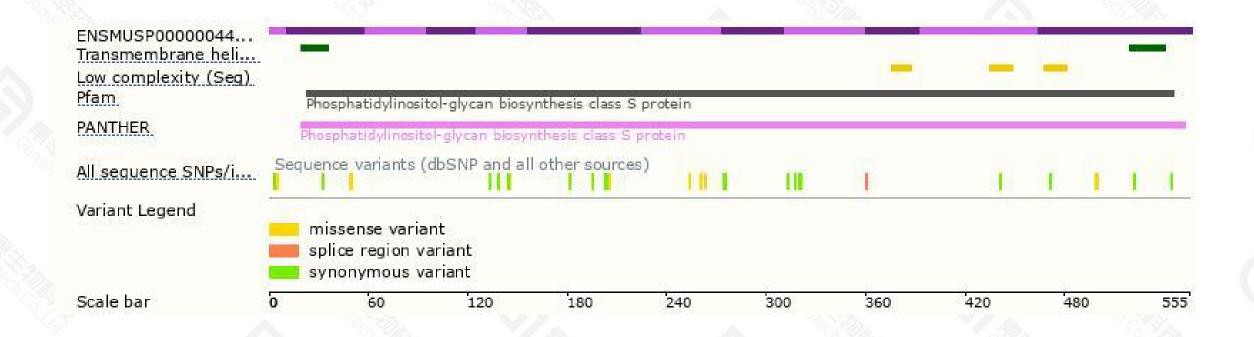
Genomic location distribution





Protein domain







If you have any questions, you are welcome to inquire.

Tel: 400-9660890





